CIRT ALTERNATIVE ASSET FUND



Information is correct at 31 December 2017

| FUND FACTS | | | | | | | | |
|------------|------------------|---------|-----------------------------------------------------|---|---|---|--|--|
| ol | BJECTIVE | To deli | To deliver long term growth in a diversified manner | | | | | |
| | VESTMENT TYLE | Active | Active | | | | | |
| AS | SSET MIX | Alterna | Alternatives and Forestry | | | | | |
| RISK LEVEL | | | | | | | | |
| 1 | 2 | 3 | 4 | 5 | 6 | 7 | | |

HIGH RISK

MEDIUM RISK

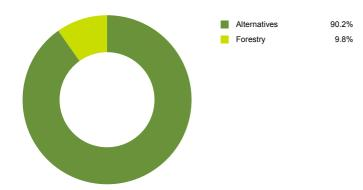
FUND DESCRIPTION

This fund invests across a range of alternative investment strategies that are typically very actively managed. It delivers exposure to absolute return investment strategies and forestry assets. The fund aims to reduce volatility compared to other growth funds. The fund currently invests in 3 underlying investment funds which are reviewed from time to time and can be updated. This fund is suitable for investors who are seeking moderate long term growth but appreciate the performance can experience material fluctuations as it is a medium risk fund.

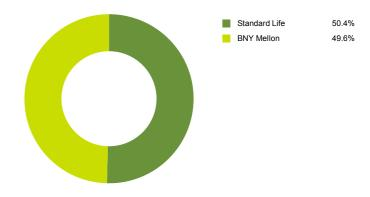
Warning: If you invest in this product you may lose some or all of the money you invest.

ASSET ALLOCATION

LOW RISK



ALTERNATIVES LISTED BY MANAGER



External asset managers may change over time. Underlying funds or investments may be subject to incentive fees. In certain circumstances we may need to delay switches, withdrawals or transfers out of this fund and delays may be significant.

This fund is provided by Irish Life Assurance plc and is managed by Irish Life Investment Managers Limited. It is developed together with CIRT to meet the needs of a specific client risk profile.



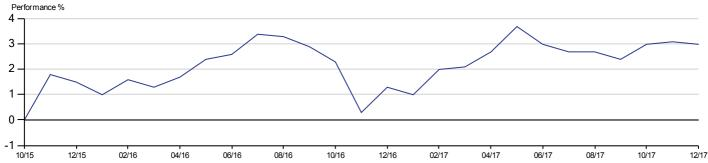
CALENDAR YEAR RETURN

| | 2016 | YTD |
|-----------|--------|-------|
| Fund | -0.20% | 1.67% |
| Benchmark | -0.35% | 1.77% |

PERFORMANCE AS AT 31/12/2017

| | 1 Month | 3 Month | 1 Year | Since Launch p.a. |
|-----------|---------|---------|--------|-------------------|
| Fund | -0.10% | 0.58% | 1.67% | 1.32% |
| Benchmark | -0.12% | 0.59% | 1.77% | 1.28% |

CUMULATIVE PERFORMANCE



Fund returns are quoted before taxes and after a standard annual management charge of 1.25%. There is no Bid/Offer spread. Launch Date (for the series used in the above performance illustration) = 30 Sep 2015; YTD = year to date; p.a. = per annum Source: Irish Life Investment Managers

Benchmark: The standard against which the performance of the fund is measured. It typically includes market indices or weighted combinations of these as appropriate.

Warning: Past performance is not a reliable guide to future performance.

Warning: The value of your investment may go down as well as up.

To find out more about our fund range and to view the latest market and fund manager updates please visit: http://www.ilim.com

